



2021 Safety Benchmark Survey

PARTICIPATING COMPANIES

Ahlstrom-Munksjo	International Paper *	Pratt Industries
Clearwater Paper	LP Building Products *	Procter & Gamble
Domtar *	Marcal Paper	Rand-Whitney
DS Smith NA	Masonite	Resolute Forest Products *
Essity	Mohawk Fine Papers	Sappi North America *
Georgia-Pacific *	Monadnock Paper Mills	Seaman Paper
Graphic Packaging *	New-Indy Containerboard	Sonoco *
Green Bay Packaging	Nippon Dynawave	Sylvamo
Greif	NORPAC	Verso
Hollingsworth & Vose *	Packaging Corporation of America *	WestRock *
Hood Container	PaperWorks Industries *	Weyerhaeuser *

* These companies included data for their operations in Canada and/or Mexico



INDEX

This report covers data for the period January 1, 2021 to December 31, 2021

Covid-Related Cases	4
Lost Workday with Days Away from Work Rate	5-11
Total Exposure Hours	12-18
Fatalities	19-21
Total Recordable Case Rate	22

For questions regarding this document, please contact: Sundar Mahadevan Phone: 202-463-2786 Email: Sundar_mahadevan@afandpa.org

Released: April 2022



COVID-RELATED CASES

The data in the following pages exclude covid-related workplace recordable cases and days away from work cases.

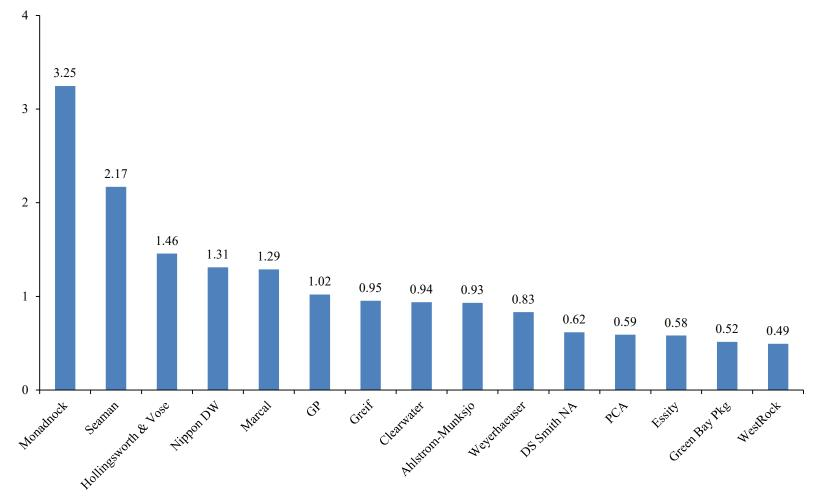
We excluded these cases due to the difficulty in identifying whether or not the virus spread inside or outside of the workplace, so companies can compare themselves with their peers with respect to traditional workplace safety incidents.

We collected total covid-related recordable cases and days away from work cases from all participating companies.

Total Covid-related Recordable cases	456
Total Covid-related Days away from work cases	449



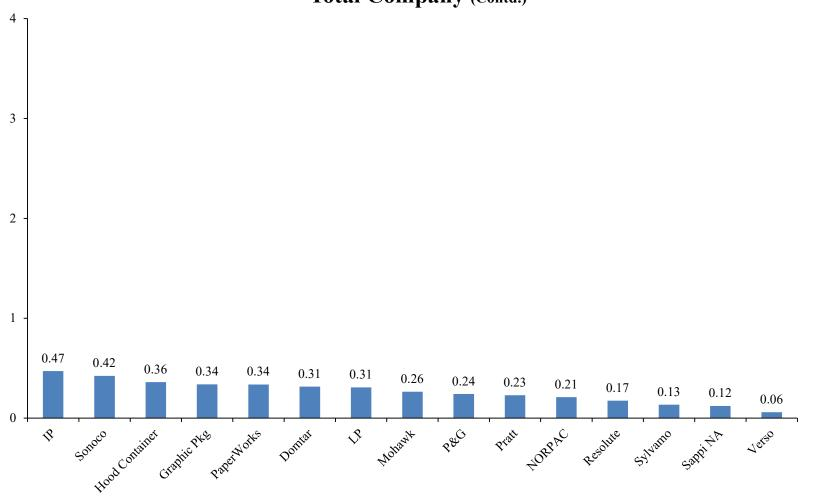
Data for January 1, 2021 to December 31, 2021



Total Company

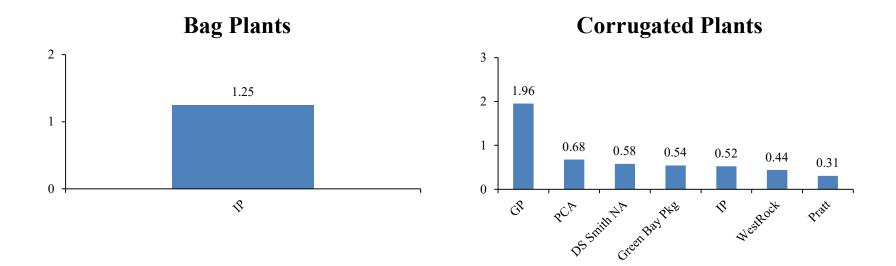


Data for January 1, 2021 to December 31, 2021

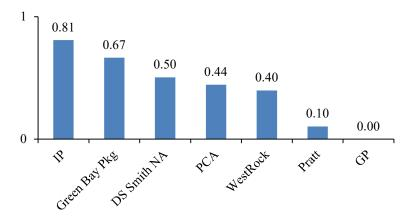


Total Company (Contd.)

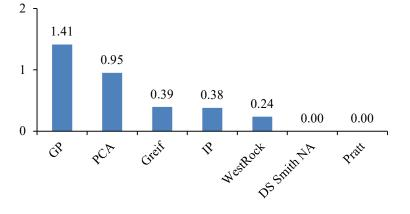




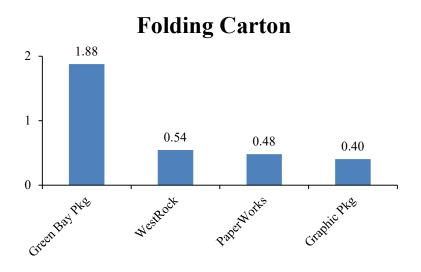
Sheet Plants

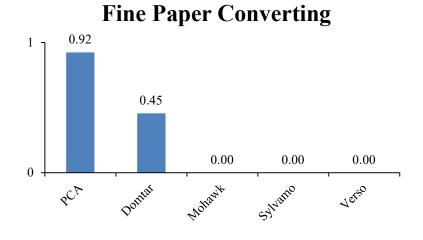


Sheet Feeders

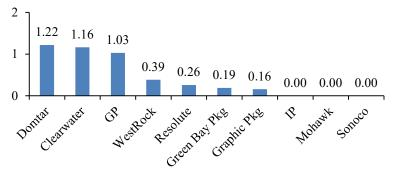






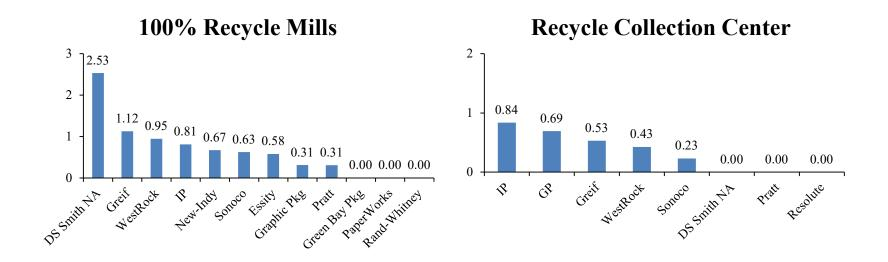


Other Paper Converting (Tissue, Envelope, Cups, Specialty, etc.)

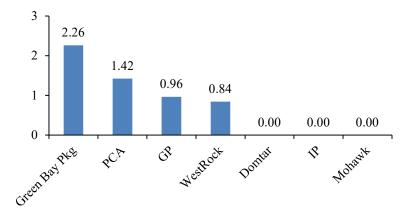


Tubes & Cores

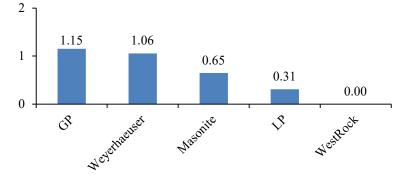




Distribution Ops-Paper

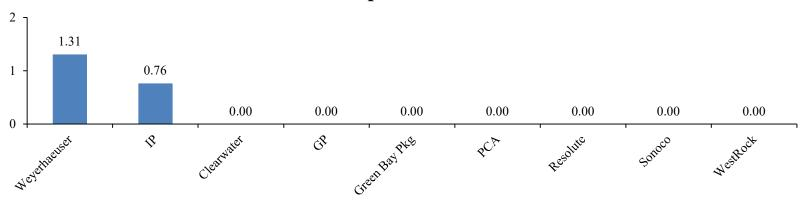


Building Products (Incl. Gypsum Wallboard Plants)



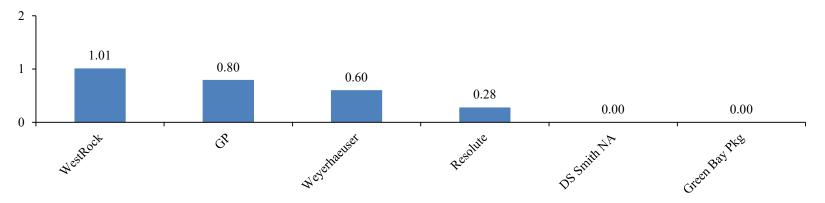


Data for January 1, 2021 to December 31, 2021



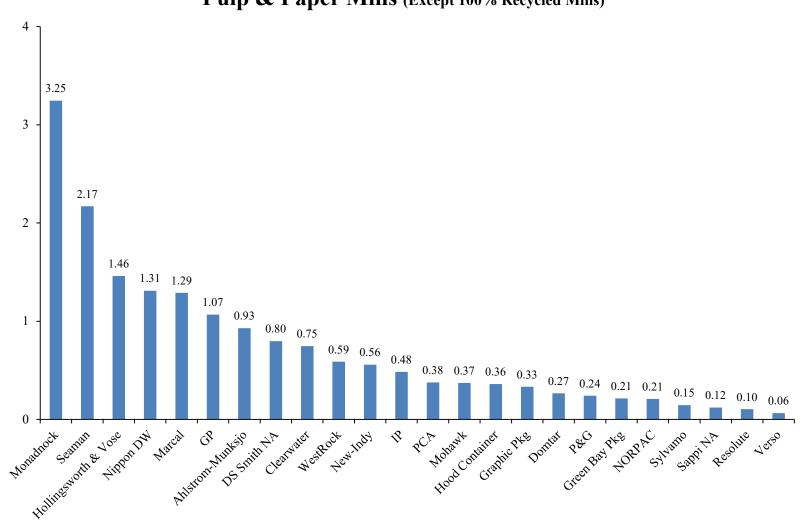
Woodlands Operations (incl. Chip Mills)

Sawmills





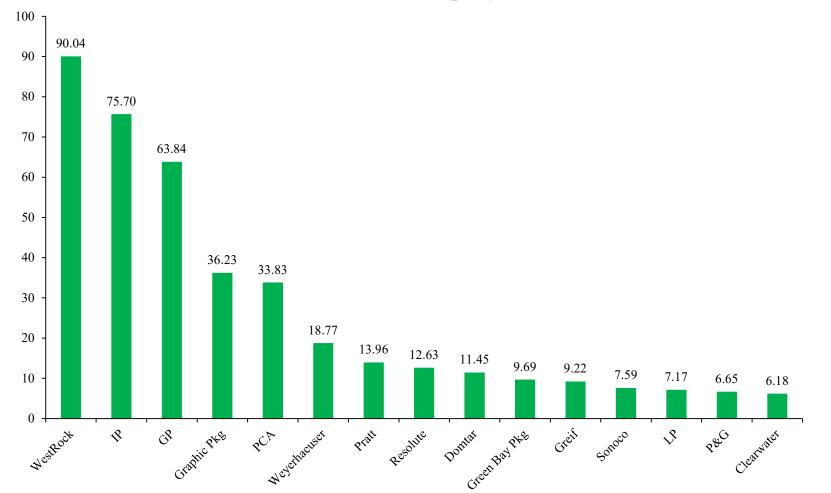
Data for January 1, 2021 to December 31, 2021



Pulp & Paper Mills (Except 100% Recycled Mills)



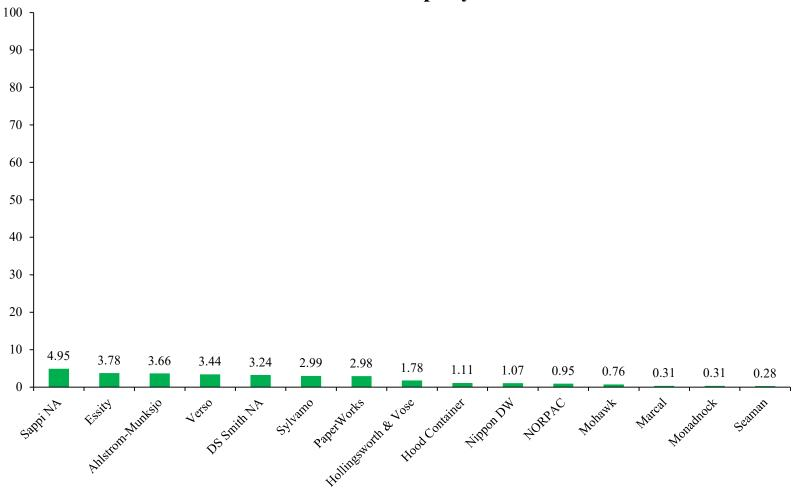
Data for January 1, 2021 to December 31, 2021



Total Company

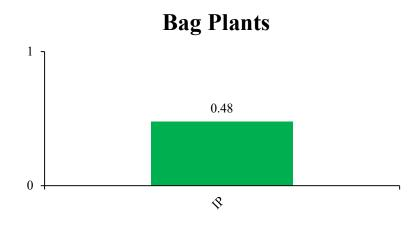


Data for January 1, 2021 to December 31, 2021

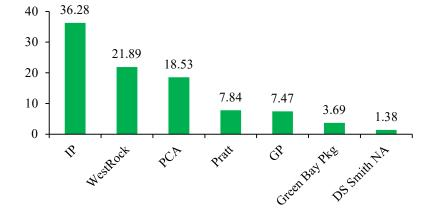


Total Company (Contd.)

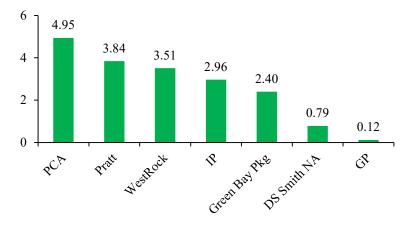




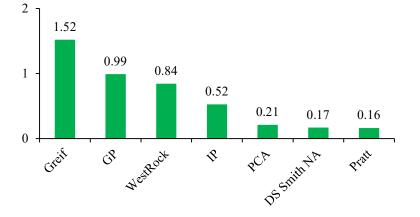
Corrugated Plants



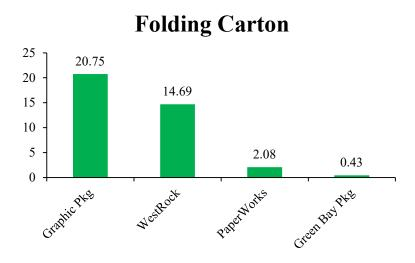
Sheet Plants

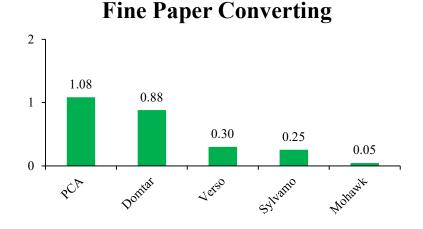


Sheet Feeders

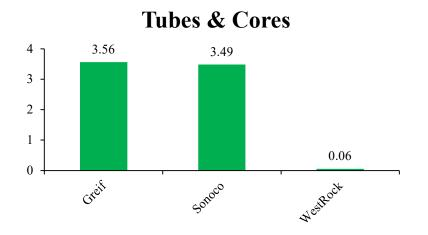








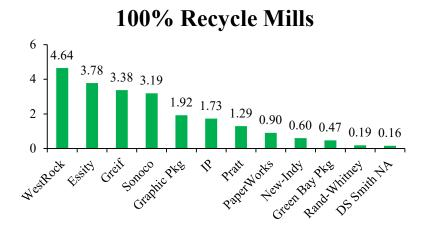
Other Paper Converting (Tissue, Envelope, Cups, Specialty, etc.)



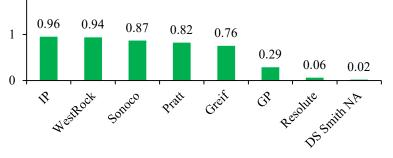


Data for January 1, 2021 to December 31, 2021

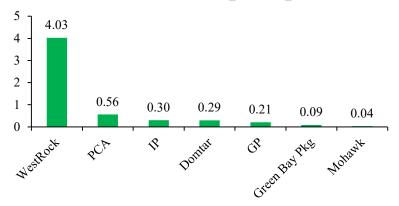
2



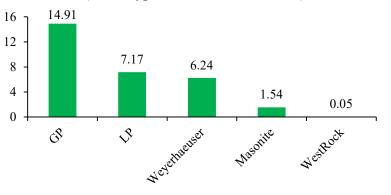
Recycle Collection Center



Distribution Ops-Paper

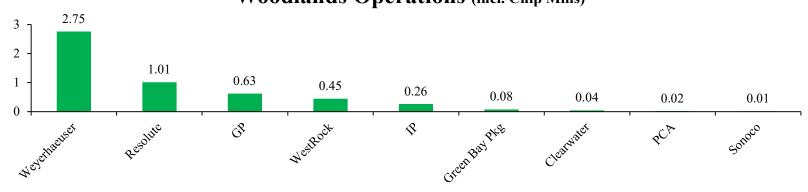


Building Products (Incl. Gypsum Wallboard Plants)



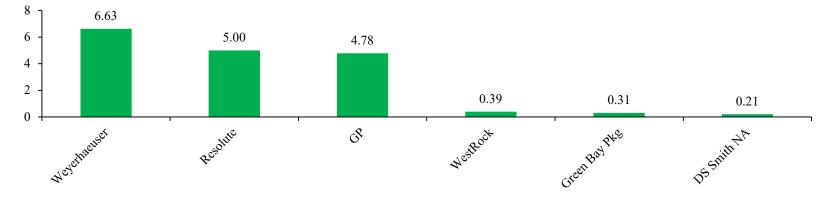


Data for January 1, 2021 to December 31, 2021



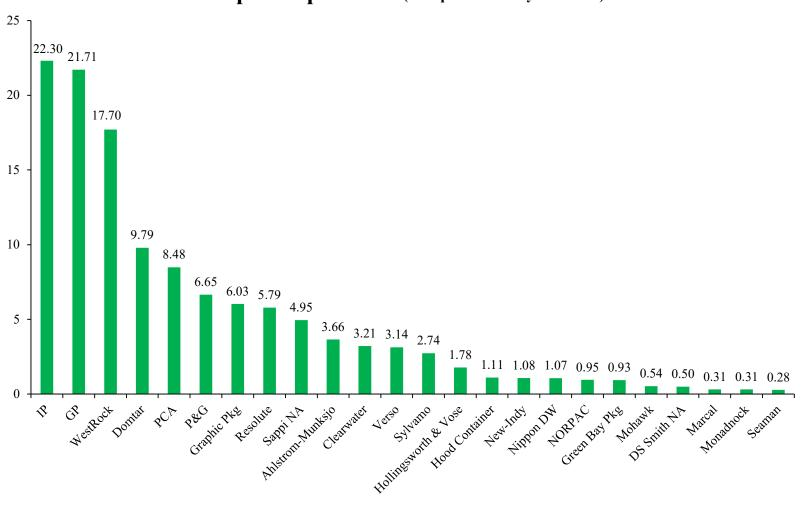
Woodlands Operations (incl. Chip Mills)

Sawmills





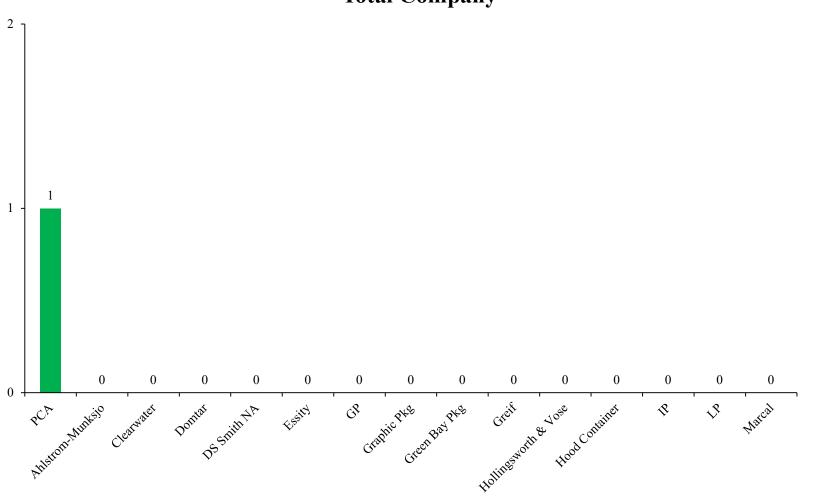
Data for January 1, 2021 to December 31, 2021



Pulp & Paper Mills (Except 100% Recycled Mills)



2021 Fatalities



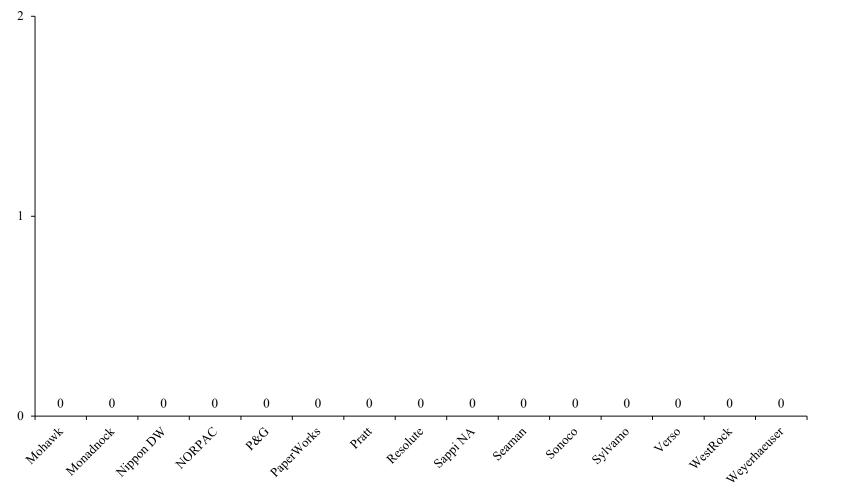




2021 Fatalities

Data for January 1, 2021 to December 31, 2021

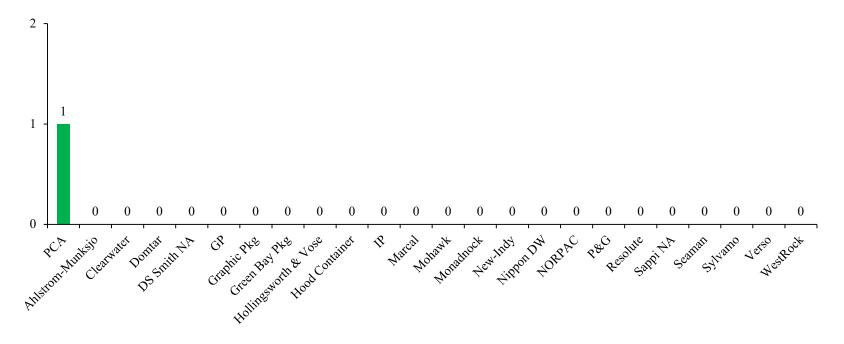
Total Company (Contd.)





2021 Fatalities Data for January 1, 2021 to December 31, 2021

Pulp & Paper Mills (Except 100% Recycled Mills)





2021 Total Recordable Case Rate

Business Segment	Hours	Total	Total Recordable
	(Millions)	Recordable	Case Rate
		Cases	(TRCR)
Total Company	434.54	3865	1.78
Bag Plants	0.48	4	1.67
Tubes & Cores	7.11	103	2.90
Corrugated Plants	97.08	1014	2.09
Sheet Plants	18.58	178	1.92
Sheet Feeders	4.42	59	2.67
Folding Carton	37.94	284	1.50
Fine Paper Converting	2.56	14	1.09
Other Paper Converting (Tissue, Envelope, Cups, Sp	33.82	283	1.67
Building Products (Incl. Gypsum Wallboard Plants)	29.91	345	2.31
Woodlands Operations (incl. Chip Mills)	5.25	36	1.37
Sawmills	17.32	171	1.97
Pulp & Paper Mills (Except 100% Recycled Mills)	124.99	994	1.59
100% Recycle Mills	22.24	271	2.44
Recycle Collection Center	4.72	36	1.53
Distribution Ops-paper	5.52	68	2.46

