

## Understanding and Boosting Enrollment in State Marketplaces and Medicaid

Benjamin Sommers, M.D., Ph.D. Harvard School of Public Health

Testimony for the Maine State Legislature
Joint Standing Committee on Health Coverage, Insurance and Financial Services

December 16, 2019



#### **Overview**

- 1) What Drives Insurance Enrollment?
- 2) Evidence on Medicaid Participation Rates
- 3) Evidence on Marketplace Enrollment
- 4) Enrollment in Maine & Policy Options

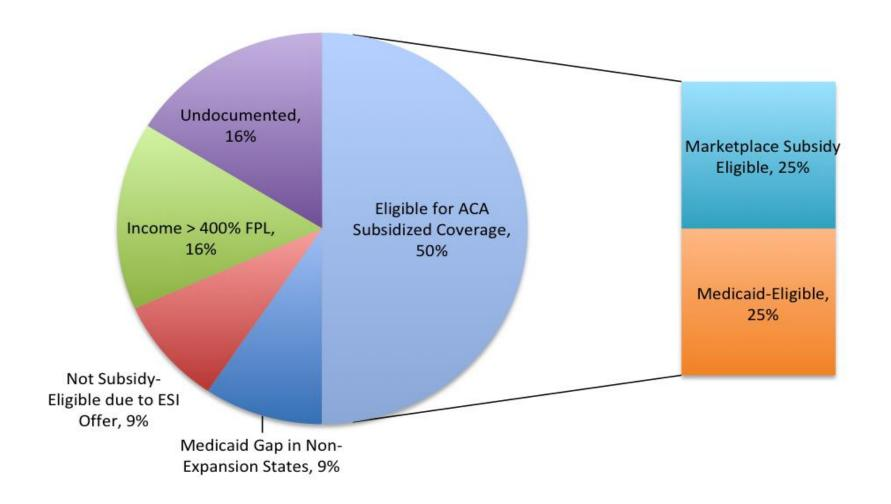


#### **Overview**

- 1) What Drives Insurance Enrollment?
- 2) Evidence on Medicaid Participation Rates
- 3) Evidence on Marketplace Enrollment
- 4) Enrollment in Maine & Policy Options



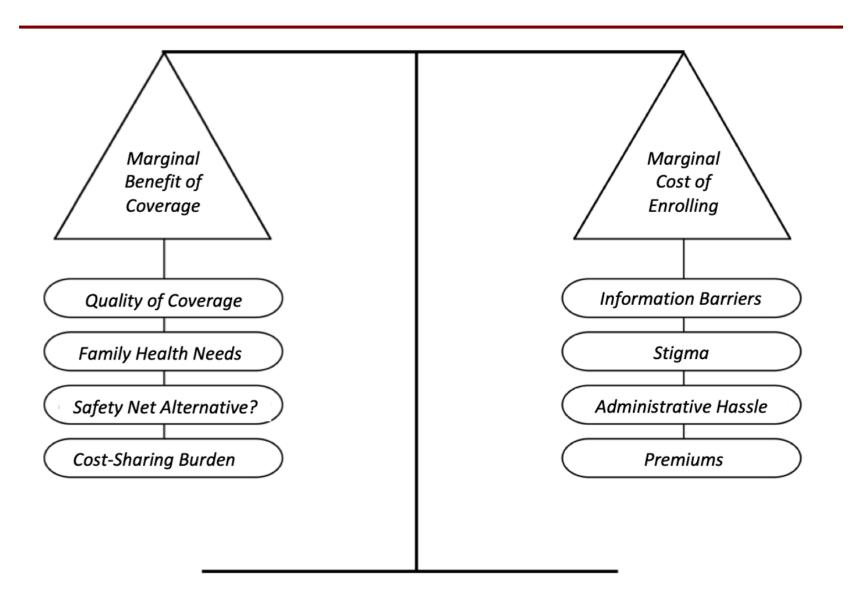
# The Remaining Uninsured: Half of this is an Enrollment Problem



**Source:** Adapted from Blumberg et al.'s 2018 analysis of the Current Population Survey.



### Thinking about Insurance Enrollment





#### **Overview**

- 1) What Drives Insurance Enrollment?
- 2) Evidence on Medicaid Participation Rates
- 3) Evidence on Marketplace Enrollment
- 4) Enrollment in Maine & Policy Options



## Medicaid Take-Up

- Medicaid coverage is not automatic for those who are eligible
- Coverage typically involves lengthy application and documentation of residency, income, citizenship and other requirements depending on the state
- Barriers include lack of information, bureaucratic obstacles, lack of time, not valuing the coverage, and stigma

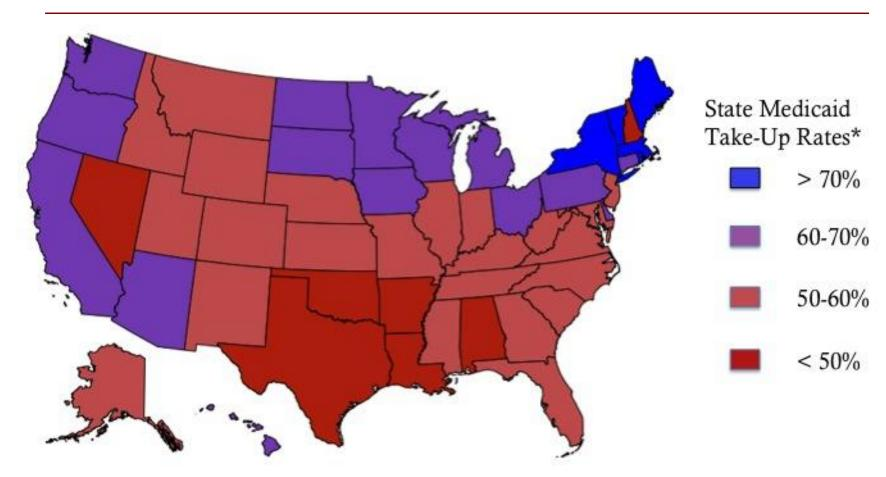
## Pre-Expansion Medicaid Take-Up

VARIABLE	Enrollment Among Eligibles without Alternative Coverage
ALL CHILDREN	86%
ALL ADULTS	62%
Disabled	76%
Parent	57%
Other ('childless adult')	38%

Sources: Kenney et al. 2012; Sommers, Tomasi, et al. 2012;



## Medicaid Take-Up, By State



<sup>\*</sup> Pre-ACA participation rates among eligible <u>adults</u> without private insurance. Adjusted for population demographics.

**Source:** Sommers et al., Health Aff (2012)



## **What Drives State Differences?**

- We studied factors on both sides of the scale
- Marginal Cost of Application:
  - Application length, complexity (reading level), availability of foreign languages
  - Online, phone, and provider-enabled applications; interview requirement
  - Frequency of renewal (every 3, 6, or 12 months)
- Marginal Benefit of Coverage:
  - Provider reimbursement rate in Medicaid
  - Medicaid Managed Care Penetration
  - Covered benefits (dental, others), and cost-sharing requirements



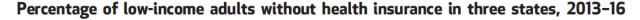
## **What Drives State Differences?**

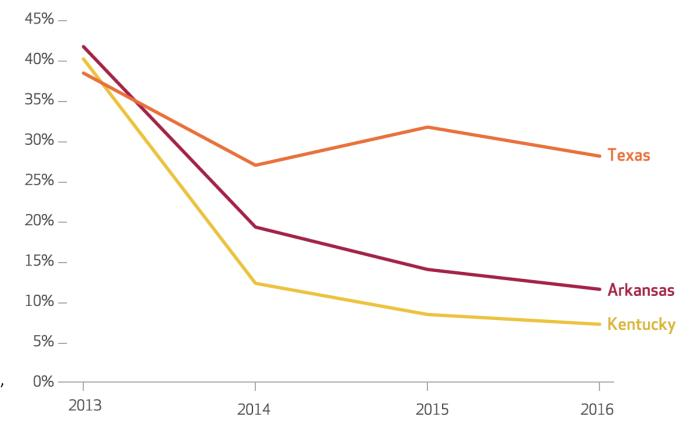
- Overall, many of the nitty-gritty application details didn't matter much
- Biggest positive factors for enrollment were:
  - Lower cost-sharing in Medicaid
  - More generous optional benefits
  - Higher managed care penetration rates
  - Massachusetts 2006 health reform more on this later...



## **Medicaid Expansion**

- Enrollment is a gradual ramping-up process
- Suggests information barriers, people waiting until they need care







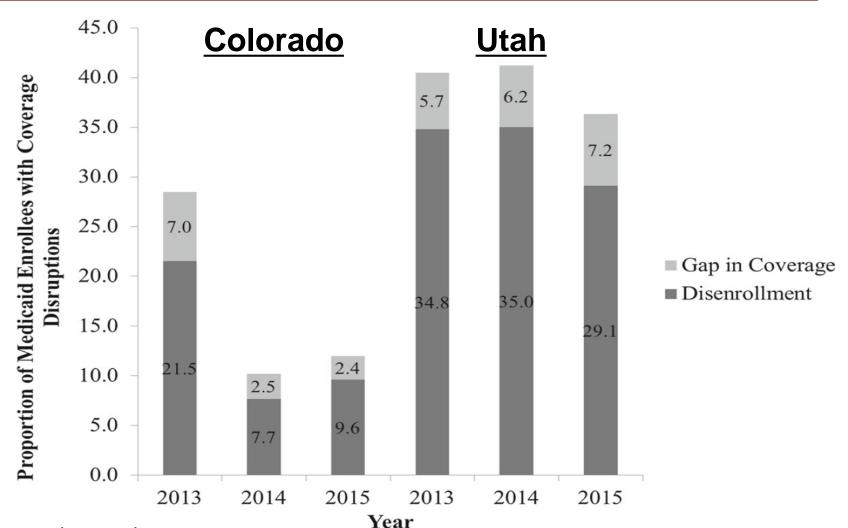
## Getting in... and staying in

- Coverage in Medicaid like private coverage is often unstable over time
- 'Churning' refers to people moving in & out (& often back in) to insurance programs
- Pre-ACA, roughly half of adults lost Medicaid within 18 months of initial enrollment

Source: Sommers, JGIM, 2008



## **Churning after Medicaid Expansion**

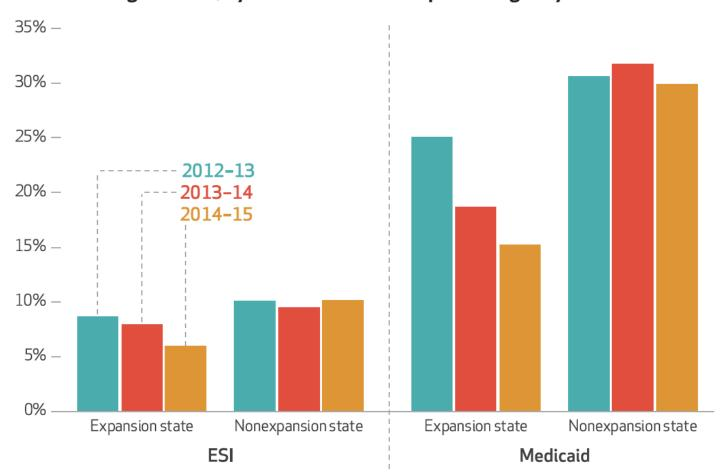


Source: Gordon et al., JGIM, 2019



## **Churning under ACA**

Percentages of nonelderly adults with at least one uninsured spell of 3 or more months in 2012-13 through 2014-15, by whether their state expanded eligibility for Medicaid





## **Why Churning Matters**

Outcome	All Churners	Churners with a	Churners Without a
		Coverage	Coverage
		Gap	Gap
Had to change doctor(s) because of insurance	19.5%	24.1%	14.3%
Had to change primary care doctor	6.0%	7.3%	4.7%
<ul> <li>Had to change a specialist</li> </ul>	2.0%	1.6%	2.4%
- Had to change a specialist and primary care	9.4%	11.2%	7.2%
doctor			
Had to switch or change prescription medications	17.5%	18.5%	15.9%
Skipped doses or stopped taking prescription medications	33.9%	44.1%	21.9%
Coverage change had a negative impact on overall quality of medical care	39.5%	48.1%	27.8%
Coverage change had a negative impact on overall health	34.5%	43.8%	21.2%

Source: Sommers et al, Health Aff, 2016



## **Why Churning Matters**

Outcome	All Churners	Churners with a Coverage	Churners Without a Coverage
		Gap	Gap
Had to change doctor(s) because of insurance	19.5%	24.1%	14.3%
Had to change primary care doctor	6.0%	7.3%	4.7%
<ul> <li>Had to change a specialist</li> </ul>	2.0%	1.6%	2.4%
<ul> <li>Had to change a specialist and primary care doctor</li> </ul>	9.4%	11.2%	7.2%
Had to switch or change prescription medications	17.5%	18.5%	15.9%
Skipped doses or stopped taking prescription medications	33.9%	44.1%	21.9%
Coverage change had a negative impact on overall quality of medical care	39.5%	48.1%	27.8%
Coverage change had a negative impact on overall health	34.5%	43.8%	21.2%

Source: Sommers et al, Health Aff, 2016



#### **Overview**

- 1) What Drives Insurance Enrollment?
- 2) Evidence on Medicaid Participation Rates
- 3) Evidence on Marketplace Enrollment
- 4) Enrollment in Maine & Policy Options



## **Marketplace Enrollment**

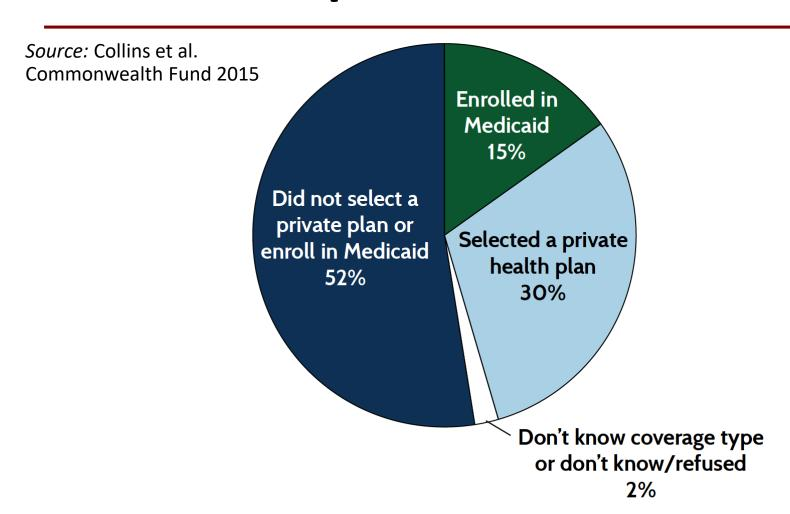
- Many eligible people don't know they are eligible:
  - 40% of all uninsured adults have not even heard of the ACA Marketplaces
- Even among those who go to the Marketplace, only half actually enroll

Source: Collins et al.

Commonwealth Fund 2015



## **Marketplace Enrollment**



Adults ages 19-64 who went to the marketplace



## **Marketplace Enrollment**

#### Most Common Reasons for Not Enrolling:

- Could not find a plan you could afford 57%
- Not eligible for financial assistance 43%
- Found enrollment process difficult or confusing –
   38%
- Couldn't find a plan you liked 32%
- Decided you did not need insurance 15%

Source: Collins et al. Commonwealth Fund 2015



## State vs. Federal Marketplaces

- SBMs vs. Federal Marketplace: each dollar spent on subsidies cut the uninsured by nearly double in SBM as in FFM states
- Why? Lots of potential explanations:
  - ✓ More outreach and public awareness
  - ✓ More navigators and enrollment assistance
  - More likely to have Medicaid expansion too, which also may attract new enrollees

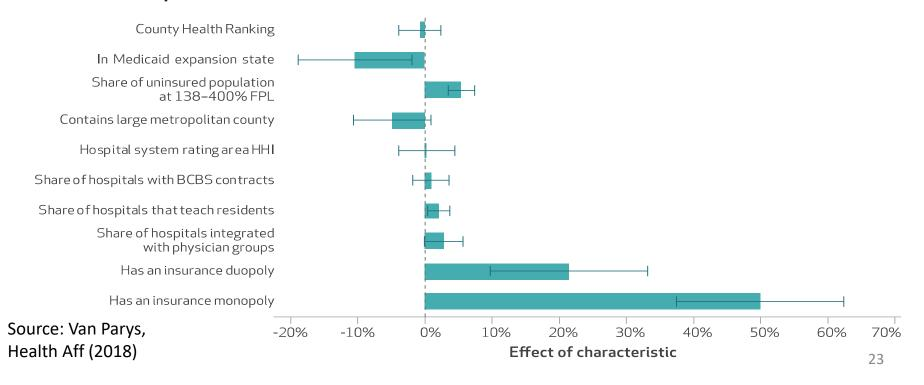
Source: Frean et al. 2017



## **Keeping Premiums Down**

- Multiple payers and more competition
- Medicaid expansion is also associated with lower Marketplace premiums, which can boost enrollment

Rating-area characteristics associated with monthly premiums for the second-lowest-cost silver plan in federally facilitated Marketplaces, 2018





#### **Enrollment Assistance & Outreach**

- States have taken widely varying approaches to outreach and enrollment assistance
- Evidence shows this impacts how potential enrollees experience ACA-related coverage & whether they enroll
- We studied 3 states in 2015-2016 to compare these effects



### 3 States: Marketplace




"KyNect"
State Run, Integrated
Medicaid-Marketplace
Operations



"Arkansas Health Connector" Partnership Marketplace



No State Involvement: Healthcare.gov





#### 3 States: Outreach




Governor's office led aggressive statefocused outreach effort



SNAP-based enrollment, but 2014 legislative ban on outreach & anti-ACA Senate campaign



No state-based outreach





#### **3 States: Enrollment Assistance**






In-Person Assistors & Navigators



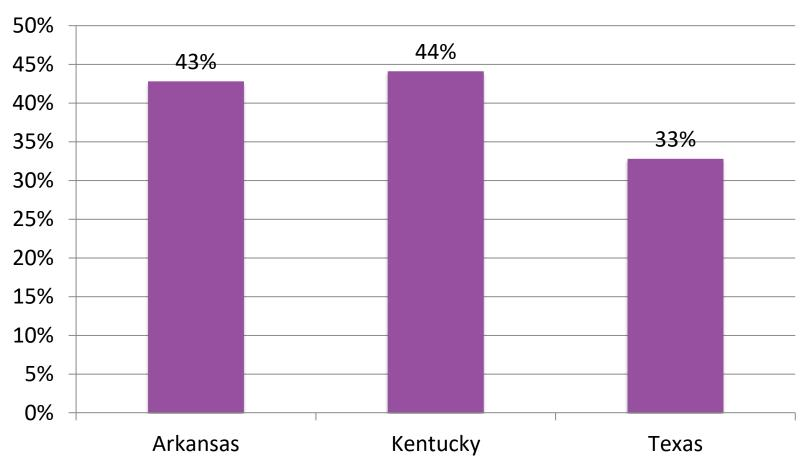
Onerous regulations on Navigators; no In-Person Assistors





#### **State Choices Matter**

## Applied for Subsidized Coverage (Medicaid or Marketplace), 2014





## **Navigator Assistance**

 At the state level, highest in SBM state without restrictions on navigators – 46% in Kentucky vs. 32% in Texas

 Navigators boosted application rates, successful applications, and consumer-rated experience among applicants

Source: Sommers et al HA 2015



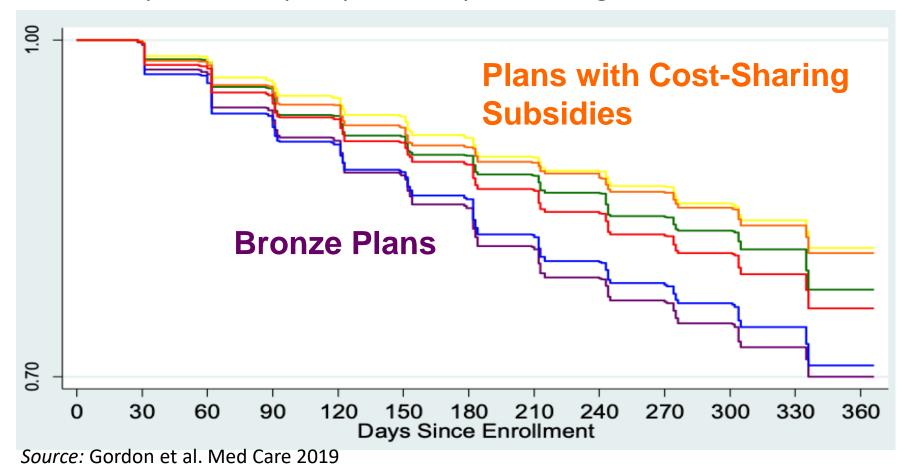
#### **Effects of Mandate?**

- Evidence is mixed on how much this drove consumer enrollment behavior
- Study of survey data shows size of mandate penalty had no impact on enrollment
- Other studies have found effects, but small and more likely among higher-income groups who are not subsidy-eligible
- BUT Massachusetts take-up rates jumped after 2006 mandate passed



## **Marketplace Churning**

- Not just signing people up, but keeping them enrolled
- People in skimpier plans drop out at higher rates



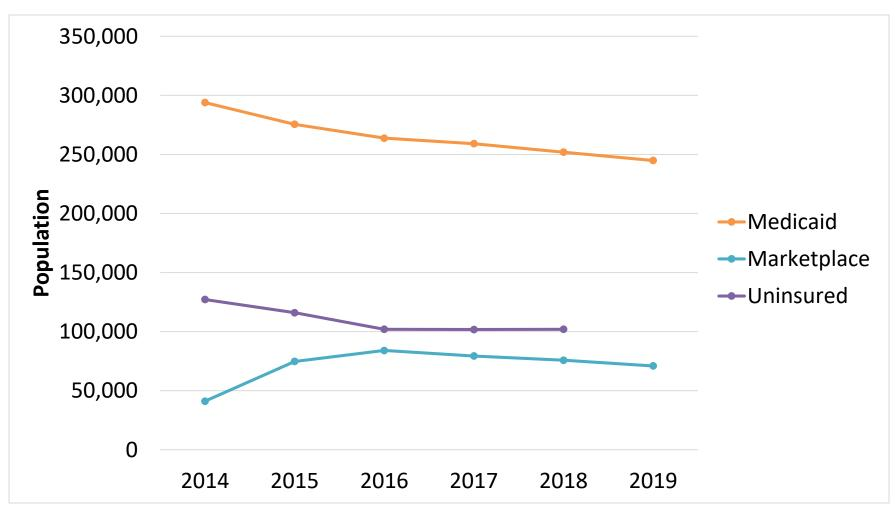


#### **Overview**

- 1) What Drives Insurance Enrollment?
- 2) Evidence on Medicaid Participation Rates
- 3) Evidence on Marketplace Enrollment
- 4) Enrollment in Maine & Policy Options



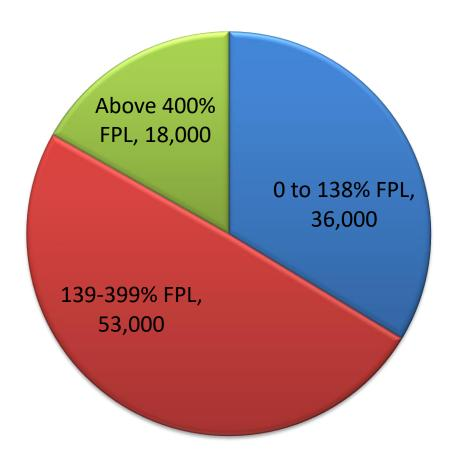
## **Enrollment Update: Maine**



Sources: HHS Enrollment Reports, Census Bureau



#### The Uninsured in Maine





## **Policy Options: Medicaid**

- Data matching from other state programs, either for targeted outreach or directly using information for enrollment (e.g. Express Lane eligibility in CHIP)
- 12 month continuous eligibility in Medicaid (requires 1115 waiver for adults – see NY, MT)
- Bolster community-based enrollment assistance programs
- Marketing and outreach



#### Avoid Policies that Worsen Enrollment

- Work Requirements 18,000 lost coverage in Arkansas, no change in employment, 1/3 didn't even know about the policy
- More frequent eligibility checks linked to decreasing Medicaid enrollment between 2017 and 2019
- Eliminating retroactive eligibility in Medicaid

Source: Sommers, Goldman, et al. NEJM 2019



## **Policy Options: Marketplace**

- Auto-enrollment for zero-cost plans see Dr. Linke Young's testimony
- Bolster community-based enrollment assistance programs (again)
- Marketing and outreach (again)
- Wrap-around subsidies for cheaper coverage
- Active-purchasing SBM and possibly standardized plans to improve affordability and transparency for consumers

# Case Study: Massachusetts - 97% Covered



- State-Based Marketplace
- Active purchaser with standardized plan options
- o Banned non-ACA compliant transitional plans
- smuimerd besibisdusnu wod
- Mas bna state and sand self of the And self of the And self of the Angle of the Ang
- Express Lane Eligibility in Medicaid/CHIP
- Wrap-around subsidies to improve affordability
   below 300% FPL
- brainidual Mandate
- Strong bipartisan support for coverage



## **Final Thoughts**

- Maximizing impact of the ACA and Medicaid expansion in Maine require substantially improving current enrollment rates
- Enrollment is Step 1; Retention is Step 2
- Multifaceted approach is needed, using publicprivate partnership
- While these nuts & bolts issues aren't splashy, they determine whether the programs are ultimately able to succeed and improve health



## Final Thoughts: Why this Matters



#### Medicaid Expansion and Health Assessing the Evidence After 5 Years

Heidi Allen, PhD, MSW School of Social Work, Columbia University, New York, New York.

#### Benjamin D. Sommers, MD, PhD

Department of Health Policy and Management, Harvard T.H. Chan School of Public Health, Boston, Massachusetts; and **Studies have shown** that Medicaid expansion has been associated with greater access to care, more preventive care, and improved chronic disease management. Medicaid expansion has also improved financial well-being among low-income families. While these are important findings, they are process measures that precede any potential changes in health. The critical question posed by many policy makers is whether Medicaid expansion improves health. Five years after implementation of the expansion an evidence base has begun to emerge.

To examine the relationship between Medicaid expan-

associated with improved control of hypertension, but not diabetes. <sup>5</sup> While improved blood pressure control is an important outcome, the long-term effects of expansion on cardiovascular disease are less certain. Researchers using hospital registry data analyzed patients admitted with congestive heart failure, finding increased coverage but no change in in-hospital mortality associated with the Medicaid expansion. <sup>6</sup>

Another high-risk condition that has been studied is end-stage renal disease (ESRD). Although Medicare provides insurance to most patients with ESRD, this cov-

The NEW ENGLAND JOURNAL of MEDICINE

#### SOUNDING BOARD

### Health Insurance Coverage and Health — What the Recent Evidence Tells Us

Benjamin D. Sommers, M.D., Ph.D., Atul A. Gawande, M.D., M.P.H., and Katherine Baicker, Ph.D.

The national debate over the Affordable Care Act having health insurance improves financial secu-(ACA) has involved substantial discussion about rity. The strongest evidence comes from the Ore-



## References (1)

- Blumberg LJ, Holahan J, Karpman M, Elmendorf C. Characteristics of the Remaining Uninsured: An Update. Washington, DC: Urban Institute; 2018.
- Collins SR, Gunja MZ, Doty MM, Beutel S. To Enroll or Not to Enroll? Why Many Americans Have Gained Insurance Under the Affordable Care Act While Others Have Not. New York: Commonwealth Fund; 2015.
- Collins SR, Gunja MZ, Doty MM. Following the ACA Repeal-and-Replace Effort, Where Does the U.S. Stand on Insurance Coverage? Findings from the Commonwealth Fund Affordable Care Act Tracking Survey. Issue brief 2017;2017:1-21.
- Frean M, Gruber J, Sommers BD. Premium subsidies, the mandate, and Medicaid expansion:
   Coverage effects of the Affordable Care Act. J Health Econ 2017;53:72-86.
- Gordon SH, Sommers BD, Wilson IB, Galarraga O, Trivedi AN. The impact of Medicaid expansion on continuous enrollment: A two-state analysis of all payer claims data. J Gen Intern Med 2019. 34(9): 1919-1924.
- Gordon SH, Sommers BD, Wilson IB, Galarraga O, Trivedi AN. Risk factors for early disenrollment for Colorado's Affordable Care Act Marketplace. Med Care 2019; 57:49-53.
- Kenney GM, Lynch V, Haley J, Huntress M. Variation in Medicaid eligibility and participation among adults: implications for the Affordable Care Act. Inquiry 2012;49:231-53.



## References (2)

- Saltzman E. Demand for health insurance: Evidence from the California and Washington ACA exchanges. J Health Econ 2019;63:197-222
- Sommers BD, Tomasi MR, Swartz K, Epstein AM. Reasons for the wide variation in medicaid participation rates among States hold lessons for coverage expansion in 2014. Health Aff (Millwood) 2012;31:909-19.
- Sommers BD, Maylone B, Nguyen KH, Blendon RJ, Epstein AM. The Impact Of State Policies On ACA Applications And Enrollment Among Low-Income Adults In Arkansas, Kentucky, And Texas. Health Aff 2015;34:1010-8.
- Sommers BD, Maylone B, Blendon RJ, Orav EJ, Epstein AM. Three-year impacts of the Affordable Care Act: improved medical care and health among low-income adults. Health Aff 2017; 36(6):1119-1128.
- Sommers BD, Goldman AL, Blendon RJ, Orav EJ, Epstein AM. Medicaid work requirements: results from the first year in Arkansas. N Eng J Med 2019. 381(11): 1073-1082.
- Van Parys J. ACA Marketplace Premiums Grew More Rapidly In Areas With Monopoly Insurers Than In Areas With More Competition. Health Aff 2018;37:1243-51.
- Vistnes JP, Cohen JW. Duration Of Uninsured Spells For Nonelderly Adults Declined After 2014. Health Aff 2018;37:951-5.